

Model MKF 56 | Dynamic climate chambers for rapid temperature changes with humidity control

A BINDER MKF series environmental simulation chamber is ideally suited for any cold and heat testing based on current temperature and climate testing methods according to DIN and IEC standards. The comprehensive standard equipment for this environmental simulation chamber ensures ease of operation.

BENEFITS

- Homogeneous climate conditions thanks to APT.line™ technology
- · Automatic water and wastewater management
- Pressure humidification with fast response times
- · Comprehensive programming and data acquisition
- · Large heated viewing window



Model 56



Model 56

MAIN FEATURES

- Temperature range: -40 °C to 180 °C
- · Humidity range: 10 % to 98 % RH
- · 4 zero-voltage relay contacts that can be activated via MCS controller
- APT.line[™] preheating chamber technology
- Programmable condensation protection for test material
- · Heated viewing window with LED interior lighting
- Humidity regulation with capacitative humidity sensor and vapor humidification
- BINDER Multi Management Software APT-COM™ Basic Edition
- Troubleshooting system with visual and audible alarms
- Intuitive touchscreen controller with time-segment and real-time programming
- Internal data logger, measured values can be read out in open format via USB
- Unit self-test for comprehensive status analysis
- · Access port with silicone plug: 50 mm, left
- · 4 castors, two with brakes
- Computer interface: Ethernet

- · Adjustable ramp function
- · Integrated chart recorder
- · Real-time clock
- · Door heating
- 1 stainless steel rack
- Complete safety connection kit for water supply and drainage, up to 1
 m height
- · BINDER test confirmation
- · Inner chamber made of stainless steel
- Pt 100 temperature sensor
- · Thermal insulation using PUR foam
- · CFC-free refrigerant R-452A
- · Cooling with compressor cooling unit
- · Fin evaporator

ORDERING INFORMATION

Interior volume [L]	Voltage	Option model	Version	ArtNo.
60	200230 V 1~ ph 50 Hz	Standard	MKF056-230V	9020-0378
	200240 V 1~ ph 60 Hz	Standard	MKF056-240V	9020-0389



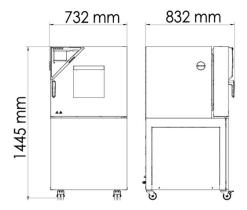
TECHNICAL DATA

Description	MKF056-230V ¹	MKF056-240V ¹
Article Number	9020-0378	9020-0389
Performance Data Temperature		
Temperature range	-40180	-40180
Temperature variation depending on setpoint [± K]	0.51.5	0.51.5
Temperature fluctuation depending on setpoint [± K]	0.10.5	0.10.5
Average heating-up rate according to IEC 60068-3-5 [K/min]	5	5
Cooling down time from 180 °C to -40 °C [min]	90	90
Average cooling down time according to IEC 60068-3-5 [K/min]	5	5
Max. heat compensation at 25 °C [W]	1200	1200
Performance Data Climate		
Temperature range [°C]	1095	1095
Temperature fluctuation depending on setpoint [± K]	0.10.5	0.10.5
Humidity range [% RH]	1098	1098
Humidity fluctuation depending on setpoint	≤2,5 ± % RH	≤2,5 ± % RH
Dew point temperature range [°C]	594	594
Electrical data		
Rated Voltage [V]	200230	200240
Power frequency [Hz]	50	60
Nominal power [kW]	2.8	2.8
Unit fuse [A]	16	16
Phase (Nominal voltage)	1~	1~
Measures		
Interior volume [L]	60	60
Net weight of the unit (empty) [kg]	175	175
Permitted load [kg]	60	60
Load per rack [kg]	15	15
Viewing window width [mm]	288	288
Viewing window height [mm]	255	255
Wall clearance back [mm]	300	300
Wall clearance sidewise [mm]	200	200
Internal Dimensions		
Width [mm]	400	400
Height [mm]	420	420
Depth [mm]	348	348
Doors		
Unit doors	1	1
Housing dimensions not incl. fittings and connections		
Width net [mm]	720	720
Height net [mm]	1445	1445
Depth net [mm]	780	780
Environment-specific data		
Sound-pressure level [dB(A)]	59	59
Fixtures		
Number of shelves (std./max.)	1/4	1/4

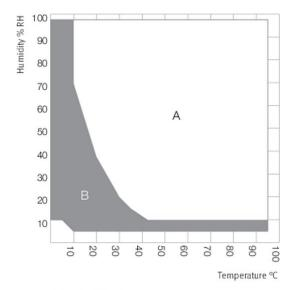
¹ All technical data is specified for unloaded units with standard equipment at an ambient temperature of +22 °C ±3 °C and a power supply voltage fluctuation of ±10 %. The temperature data is determined in accordance to BINDER factory standard following DIN 12880, observing the recommended wall clearances of 10 % of the height, width, and depth of the inner chamber. Technical data refers to 100 % fan speed. All indications are average values, typical for units produced in series. We reserve the right to change technical specifications at any time.



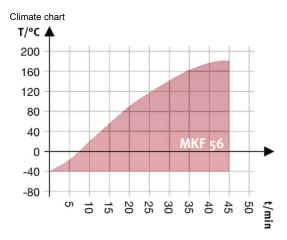
DIMENSIONS incl. fittings and connections [mm]



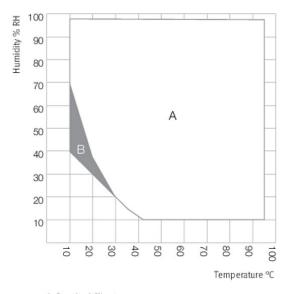
CHARTS



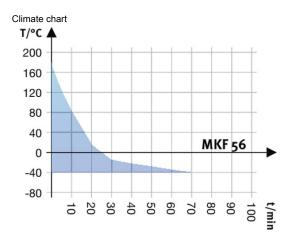
A: Standard Climate range B: Extended range with dry-air purge



Heating up rate

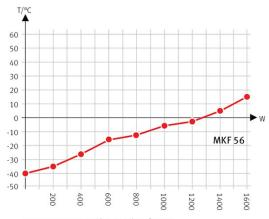


A: Standard Climate range B: Time-limited operation (max. 24 hours)



Cooling down rate





Heat compensation with a set value of -40°C

Heat compensation chart

OPTIONS

Designation	Description	*	ArtNo.
	left		
	30 mm	01	8012-1323
	50 mm	01	8012-1329
	80 mm	01	8012-1335
Access port with silicone	right		
plug	30 mm	01	8012-1320
	50 mm	01	8012-1326
	80 mm	01	8012-1332
	top		
	80 mm	01	8012-1537
Analog output 4-20 mA	for temperature and humidity values (output not adjustable)	-	8012-1085
Calibration certificate, expanded	for temperature and humidity; for extending the measurement in center of chamber to include another test value	-	8012-1194
Calibration certificate, temperature	temperature measurement incl. certificate and 27 measuring points at specified temperature	-	8012-1609
	temperature measurement incl. certificate, 15- 18 measuring points at specified temperature	-	8012-1589
tomporataro	temperature measurement incl. certificate, 9 measuring points at specified temperature	-	8012-1568
Calibration certificate,	Measurement in center of chamber at 25 °C / 60% RH or at specified test values	-	8012-1188
temperature and humidity	temperature (according to DIN12880) and humidity measurement incl. certificate, 27 temperature measuring points and 1 humidity measuring point, at 25 °C / 60 % RH or at specified values	-	8012-1615
Door lock	lockable door handle	-	8012-1096
Dry-air purge	controlled, incl. connection; suitable for the simulation of current automobile industry standards	-	8012-1088
Dry-air purge, connection	for the connection to an existing pressurized air network	-	8012-1796
Pt 100 temperature sensor	additional flexible Pt 100, interior, for displaying the temperature on the unit display	-	8012-1094
RS 485 interface, 2-wire	Additional serial interface can be used parallel to Ethernet, for Multi Management Software APT-COM™	-	8012-1769
Temperature safety device class 2	with visual alarm (DIN 12880)	-	8012-1097
Water cooling	for reduced heat loss to ambient air	_	8012-1098

^{*} Notes > See last page



ACCESSORIES

Description	*	ArtNo.
for working under GLP-compliant conditions. Measured values are documented in a tamper-proof way in line with the requirements of FDA Regulation 21 CFR 11.		
version 4, GLP edition	19	9053-0042
convenient unit and user management built on the BASIC edition. Suitable for networking up to 100 units.		
version 4, PROFESSIONAL edition	19	9053-0040
System for preparation or complete desalination of tap water, complete set containing PURE AQUA 300 single-use cartridge, measuring device, and all necessary connecting parts		8012-0759
Single-use, replacement cartridge for BINDER PURE AQUA System	-	6011-0165
T 220: For continuous temperature logging from -90 °C to 220 °C. The kit includes 1 data logger, Pt 100 sensor with 2 m extension cable and 1 magnetic fixture for mounting to the BINDER unit	19	8012-0715
TH 100/70: For continuous temperature and humidity logging from -40 °C to 100 °C / 0% to 100% RH and additional logging of ambient conditions. Kit includes 1 data logger, 2 attachable combined humidity/temperature sensors, 2 m extension cable and 1 fixture for mounting to the BINDER unit		8012-1838
TH 100: For continuous temperature and humidity logging from -50 °C to 100 °C; 0% to 100% RH. Kit includes 1 data logger, Pt 100 sensor with 2 m extension cable, and 1 magnetic fixture for mounting to the BINDER unit	19	8012-1837
concentrated, for gentle remove of residual contaminants; 1 kg	-	1002-0016
IQ/OQ documents – supporting documents for validation performed by customers, consisting of: IQ/OQ checklists incl. calibration guide and comprehensive unit documentation; parameters: temperature and humidity values		
Digital in PDF format	-	7057-0002
Hard copy inside folder	-	7007-0002
IQ/OQ/PQ documents – supporting documents for validation performed by customers, according to customer requirements, PQ section added to qualification folder IQ/OQ; parameters: temperature and humidity values		
Digital in PDF format	-	7057-0006
Hard copy inside folder	-	7007-0006
stainless steel	-	6004-0150
fasteners (1 set of 4) for additional security of racks	-	8012-0620
stainless steel, with fasteners (1 set of 4)	-	8012-1091
RS 422 cable set and RS 485 / RS 422 interface converter for connection to 10-way plug distributor		
115 V option model	-	8012-0599
230 V option model	-	8012-0589
Stainless steel	-	6004-0182
consisting of fresh- and waste-water containers (20 liters each), cabling and pump		
	for working under GLP-compliant conditions. Measured values are documented in a tamper-proof way in line with the requirements of FDA Regulation 21 CFR 11. version 4, GLP edition convenient unit and user management built on the BASIC edition. Suitable for networking up to 100 units. version 4, PROFESSIONAL edition System for preparation or complete desalination of tap water, complete set containing PURE AQUA 300 single-use cartridge, measuring device, and all necessary connecting parts Single-use, replacement cartridge for BINDER PURE AQUA System T 220: For continuous temperature logging from -90 °C to 220 °C. The kit includes 1 data logger, Pt 100 sensor with 2 m extension cable and 1 magnetic fixture for mounting to the BINDER unit TH 100/T0: For continuous temperature and humidity logging from -40 °C to 100 °C / 0% to 100% RH and additional logging of ambient conditions. Kit includes 1 data logger, 2 attachable combined humidity/temperature sensors, 2 m extension cable and 1 fixture for mounting to the BINDER unit TH 100: For continuous temperature and humidity logging from -50 °C to 100 °C; 0% to 100% RH. Kit includes 1 data logger, Pt 100 sensor with 2 m extension cable, and 1 magnetic fixture for mounting to the BINDER unit concentrated, for gentle remove of residual contaminants; 1 kg IQ/OQ documents – supporting documents for validation performed by customers, consisting of: IQ/OQ checklists incl. calibration guide and comprehensive unit documentation; parameters: temperature and humidity values Digital in PDF format Hard copy inside folder IQ/OQ/PQ documents – supporting documents for validation performed by customers, according to customer requirements, PQ section added to qualification folder IQ/OQ; parameters: temperature and humidity values Digital in PDF format Hard copy inside folder Stainless steel fasteners (1 set of 4) for additional security of racks stainless steel with fasteners (1 set of 4) RS 422 cable set and RS 485 / RS 422 interface converter for connection to 10-way	for working under GLP-compliant conditions. Measured values are documented in a tamper-proof way in line with the requirements of FDA Regulation 21 CFR 11. version 4, GLP edition 19 convenient unit and user management built on the BASIC edition. Suitable for networking up to 100 units. version 4, PROFESSIONAL edition 19 System for preparation or complete desalination of tap water, complete set containing PURE AQUA 300 single-use cartridge, measuring device, and all necessary connecting parts Single-use, replacement cartridge for BINDER PURE AQUA System - T 220: For continuous temperature logging from -90 °C to 220 °C. The kit includes 1 data logger, Pt 100 sensor with 2 m extension cable and 1 magnetic fixture for mounting to the BINDER unit TH 100/70: For continuous temperature and humidity logging from -40 °C to 100 °C / 0% to 100% RH and additional logging of mibient conditions. Kit includes 1 data logger, 2 attachable combined humidity/temperature sensors, 2 m extension cable and 1 fixture for mounting to the BINDER unit TH 100: For continuous temperature and humidity logging from -50 °C to 100 °C; 0% to 100% RH. kit includes 1 data logger, Pt 100 sensor with 2 m extension cable, and 1 magnetic fixture for mounting to the BINDER unit 19 Q/Q/Q documents – supporting documents for validation performed by customers, consisting of: IQ/QQ checklists incl. calibration guide and comprehensive unit documentation; parameters: temperature and humidity values Digital in PDF format - Hard copy inside folder - IQ/QQ/PQ documents – supporting documents for validation performed by customers, according to customer requirements, PQ section added to qualification folder IQ/QQ; parameters: temperature and humidity values Digital in PDF format - Hard copy inside folder - Stainless steel - fasteners (1 set of 4) for additional security of racks - stainless steel and RS 485 / RS 422 interface converter for connection to 10-way plug distributor 115 V option model -

^{*} Notes > See last page

SERVICES

Description	*	ArtNo.
Unpacking and setting up of unit, connecting to existing connections, and checking function	13, 18	DL10-0300
Unit function instructions for operation and programming of the controller	18	DL10-0700
Functional testing of all electrical and mechanical components, short calibration, documentation in the maintenance schedule	14, 18	DL20-0500
Expansion – including certificate, each additional measuring point in center of chamber at 25 $^{\circ}\text{C}$ / 60% RH or at specified values	14, 16, 17, 18	DL30-0302
Temperature and humidity calibration with 1 measuring point in center of chamber with 1 specified pair of values, including certificate	14, 16, 17, 18	DL30-0301
Temperature measurement in accordance with DIN 12880 with 27 temperature measuring points and 1 humidity measuring point in center of chamber at specified values, including certificate	14, 16, 17, 18	DL30-0427
	Unpacking and setting up of unit, connecting to existing connections, and checking function Unit function instructions for operation and programming of the controller Functional testing of all electrical and mechanical components, short calibration, documentation in the maintenance schedule Expansion – including certificate, each additional measuring point in center of chamber at 25 °C / 60% RH or at specified values Temperature and humidity calibration with 1 measuring point in center of chamber with 1 specified pair of values, including certificate Temperature measurement in accordance with DIN 12880 with 27 temperature measuring points and	Unpacking and setting up of unit, connecting to existing connections, and checking function 13, 18 Unit function instructions for operation and programming of the controller 18 Functional testing of all electrical and mechanical components, short calibration, documentation in the maintenance schedule 14, 18 Expansion – including certificate, each additional measuring point in center of chamber at 25 °C / 60% 17, 18 Temperature and humidity calibration with 1 measuring point in center of chamber with 1 specified pair of values, including certificate 14, 16, 17, 18 Temperature measurement in accordance with DIN 12880 with 27 temperature measuring points and

^{*} Notes > See last page



Designation	Description	*	ArtNo.
Temperature measurement, 18 temperature measuring points and 1 humidity measuring point	Temperature measurement with 18 temperature measuring points and 1 humidity measuring point in center of chamber with 1 specified pair of values, including certificate	14, 16, 17, 18	DL30-0318
Temperature measurement, 27 temperature measuring points and 1 humidity measuring point	Temperature measurement with 27 temperature measuring points and 1 humidity measuring point in center of chamber with 1 specified pair of values, including certificate	14, 16, 17, 18	DL30-0327
Temperature measurement, 9 temperature measuring points and 1 humidity measuring point	Temperature measurement with 9 temperature measuring points and 1 humidity measuring point in center of chamber at specified values, including certificate	14, 16, 17, 18	DL30-0309
Validation services			
Execution of IQ/OQ	Execution of IQ/OQ in accordance with qualification folder	15, 18	DL42-0300
Execution of IQ/OQ/PQ	Execution of IQ/OQ/PQ in accordance with qualification folder	15, 18	DL44-0500
Warranty service			
Warranty extension from 2 to 3 years	The warranty is extended from 2 to 3 years from the delivery date, wear parts are excluded	-	DL01-3041
Warranty extension from 2 to 5 years	The warranty is extended from 2 to 5 years from the delivery date, wear parts are excluded	-	DL01-3042

^{*} Notes > See last page



Pricing on any accessories shown can be found by keying the part number into the search box on our website.

The specifications listed in this brochure are subject to change by the manufacturer and therefore cannot be guaranteed to be correct. If there are aspects of the specification that must be guaranteed, please provide these to our sales team so that details can be confirmed.

www.wolflabs.co.uk

Tel: 01759 301142

Fax: 01759 301143

sales@wolflabs.co.uk

Please contact us if this literature doesn't answer all your questions.